
How to Produce Low Budget Feature Films: A Comprehensive Guide

Are you an aspiring filmmaker with a burning desire to create a feature film, but don't have a Hollywood-sized budget? Don't worry, you're not alone. In fact, some of the most successful films in history were made on a shoestring budget.



Independent Film Producing: How to Produce a Low-Budget Feature Film by Paul Battista

★ ★ ★ ★ ★ 4.6 out of 5Language: EnglishFile size: 1818 KBText-to-Speech: EnabledScreen Reader: SupportedEnhanced typesetting : EnabledWord Wise: EnabledPrint length: 314 pages



With the right planning and execution, you can produce a low-budget feature film that is just as compelling and entertaining as a big-budget blockbuster. In this comprehensive guide, we'll cover everything you need to know about producing a low-budget feature film, from writing the script to marketing your finished product.

1. Writing the Script

The first step in producing a low-budget feature film is to write a great script. This is where you will lay out the story, characters, and setting of

your film. When writing a low-budget script, it's important to keep in mind the limitations of your budget. This means avoiding expensive locations, large casts, and complex special effects.

Instead, focus on writing a story that is character-driven and can be shot in a limited number of locations. You can also save money by using existing locations, such as your home or office, and by recruiting friends and family to help out.

2. Pre-Production

Once you have a script, you need to start pre-production. This is where you will assemble your team, scout locations, and create a production schedule. It's important to take your time during pre-production and to plan every detail carefully. This will help you avoid costly mistakes later on.

When assembling your team, you will need to find people who are passionate about your project and who are willing to work for little or no pay. You can find crew members through online forums, film schools, and local film clubs. You can also reach out to friends and family for help.

Once you have your team in place, you need to start scouting locations. This is where you will find the places where you will shoot your film. When scouting locations, it's important to keep in mind your budget and your production schedule. You need to find locations that are affordable and that can be accessed easily.

Finally, you need to create a production schedule. This is a detailed plan of how you will shoot your film. The production schedule should include the dates and times of all your shoots, as well as the locations and the cast and

crew members who will be involved. It's important to stick to your production schedule as closely as possible to avoid delays and cost overruns.

3. Production

Production is the most exciting phase of filmmaking, but it can also be the most stressful. This is where you will actually shoot your film. It's important to stay organized and to communicate effectively with your team during production. You need to make sure that everyone knows what they are ng and that they are working together efficiently.

Here are a few tips for staying on track during production:

- Stick to your production schedule.
- Communicate effectively with your team.
- Be prepared for the unexpected.
- Don't be afraid to ask for help.

4. Post-Production

Once you have finished shooting your film, you need to start post-production. This is where you will edit your film, add sound effects and music, and create a final cut. Post-production can be a long and tedious process, but it's important to take your time and to do it right.

Here are a few tips for post-production:

Edit your film carefully.

- Add sound effects and music to create atmosphere.
- Create a final cut that is polished and professional.

5. Distribution


Once you have finished your film, you need to start thinking about how you are going to distribute it. There are a number of different ways to distribute a low-budget feature film, including:

- Online streaming platforms (such as Netflix, Our Book Library Prime Video, and Hulu)
- DVD sales
- Film festivals
- Theatrical release

The best way to distribute your film will depend on your budget and your goals. If you have a limited budget, you may want to consider online streaming platforms or DVD sales. If you have a larger budget, you may want to aim for a theatrical release or a film festival premiere.


Producing a low-budget feature film is a challenging but rewarding experience. With the right planning and execution, you can create a film that is just as compelling and entertaining as a big-budget blockbuster. So what are you waiting for? Get started today and turn your filmmaking dreams into a reality.

Independent Film Producing: How to Produce a Low-Budget Feature Film by Paul Battista



Language : English
File size : 1818 KB
Text-to-Speech : Enabled
Screen Reader : Supported
Enhanced typesetting : Enabled
Word Wise : Enabled
Print length : 314 pages





Unveiling Humanism in China and the West: A Journey Through Communication

In our rapidly evolving world, the concept of humanism has taken center stage as individuals and societies navigate the complexities of...



Blind Boy's Unwavering Struggle Against Abuse and the Triumph of Finding Purpose

In the tapestry of life, adversity often weaves intricate threads, testing the limits of human resilience. The story of Blind Boy stands as a testament...